





> media packaging



## ► #YCD1



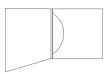
► #YCD3

► #YCD4

► #YCD5



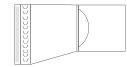
size: 5 x 5
description: single CD/DVD
sleeve



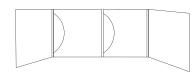
size: 5 x 5 x .2 description: single CD/DVD sleeve w/ superpanel



size: 5 x 5 x .2 description: single CD/DVD mailer w/ tray, pocket, and tuck flap

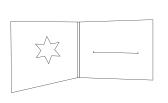


**size:** 5 x 5 x .2 **description:** single CD/DVD mailer w/ superpanel and peel/stick closure



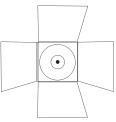
size: 5 x 5 x .25 description: dual CD/DVD sleeve w/ 2 superpanels

#### ► #YCD6



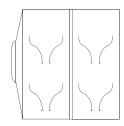
size: 8 x 5 x .25
description: CD/DVD folder w/ custom
die cut window





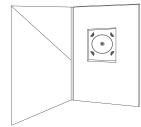
size: 5 x 5 x .25 description: CD/DVD w/ foam dot prints 4/4 on C2S

#### ► #YCD8



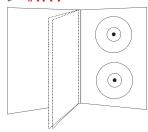
size: 6 x 10.5 x .7
description: four CD/DVD folder
w/ slits and tuck tab

#### ► #YPF6



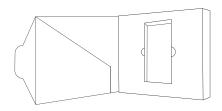
size: 9 x 12 x .5 description: CD/DVD pocket folder w/ embedded tray and pocket

#### ► #YPF7



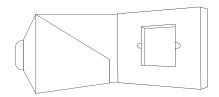
size: 9 x 12 x .25
description: CD/DVD pocket folder
w/ dual foam dots and saddle stitched brochure

#### ► #YCB3



**size**: 9 x 8 x 1 **description**: cavity box for DVD case Includes foam insert, literature pocket and tuck closure

#### ► #YCB4




size: 9 x 6.5 x 1
description: cavity box for CD case
Includes foam insert, literature pocket
and tuck closure

### JSB



size: 4 x 4 x 1.5 description: cavity box for USB Includes foam insert literature pocket, and tuck closure

#### ► #YPF8



size: 9.5 x 13.5 x .5 description: USB pocket folder w/ box pocket and foam insert





Case Study: VW Lenticular CD Folder

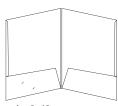
**Challenge:** Client needed a creative solution for a dual CD holder, large brochure, and die cut window with a depth lenticular. Finished piece needed to be sturdy.

**Solution:** Using super constructed panels for the front and back cover, YES was able to glue 2 CD trays and slide in the lenticular without adding distress to the package.





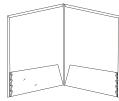
#### ► #YPF1



**size:** 9 x 12 description: reinfoced pocket

► #YPF2

**size:** 9 x 12 description: slanted pocket



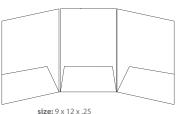
■ #YPF3

**size:** 9 x 12 x .2 description: reinforced pocket folder w/ expandable pockets



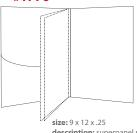
**size:** 9 x 12 x .2 description: reinforced pocket folder w/ expandable pocket and slotted superpanle

#### ► #YPF5

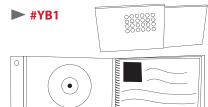


size: 9 x 12 x .25 description: tri-panel pocket





description: superpanel pocket folder w/ wtitched booklet

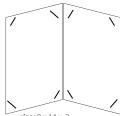


**size:** 10.25 x 7.25 x .5 description: spiral bound book w/ rigid cover, magnetic closure, and optional sleeve



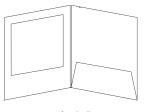
**size:** 8.75 x11. 75 x 5 description: tri panel folder w/ box pocket, cascading tabs, and tuck closure

#### #YPF8



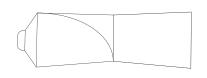
size: 9 x 14 x .2 description: menu cover w/ literature slits (available in turned edge)

#### ► #YPF9



size: 9 x 7 description: pocket folder w/ custom viewing window

#### **►#YPF10**



size: 8 x 5 description: pocket folder w/ superpanel and tuck closure

#### **►#YPF11**



size: 9 x 12 x .2 description: CD/DVD pocket folder w/ foam dot and fold down

# case study



Case Study: Custom Folder w/ Arc Die Cut

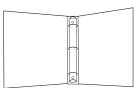
Challenge: Client needed a custom folder with a smooth arced die cut and a spot varnish coating.

**Solution:** YES was able to print and convert a folder with printing on both sides, while placing a spot varnish coating with pinpoint accuracy. The final result is an elegant example of how to make an ordinary pocket folder extraordinary.

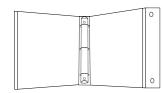




## ► #YTEB1



size: 11.5 x 10 x 1.5 description: turned edge ring binder



► #YRB2

size: 11.5 x 10 x 1.5 description: reinforced ring binder w/ magnetic closure

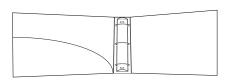


size: 11.5 x 10 x 1.5 description: reinforced ring binder w/pocket



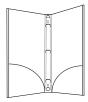
size: 11.5 x 10 x 2.5 description: turned edge ring binder w/euro hinge

#### ► #YTEB3

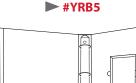


**size:** 12 x 5 x 1.5 **description:** turned edge ring binder w/ pocket





**size:** 6 x 9 x 1 **description:** reinforced ring binder w/ pockets

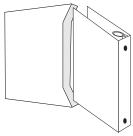


size: 11.75 x 10.25 x 2.5 description: reinforced ring binder w/custom cavity



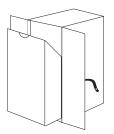
size: 11.5 x 10 x 3 description: turned edge ring binder w/ easel and snaps

#### ► #YRB6



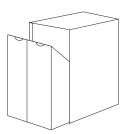
**size:** 11.5 x 10 x 1.5 **description:** reinforced ring binder w/ slipcase

#### ■ #YSC1



size: 10 x 8 x 3 description: slipcase w/ one slant tray and button snap closure

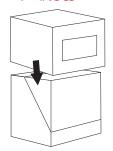
#### ► #YSC1



size: 10 x 8 x 3 description: slipcase w/ two slant trays

case study

#### ► #YSC3



size: 8 x 6 x 4 description: slipcase w/ lid and viewing window



Case Study: Terminex Binder Kit

**Challenge:** Client needed durable binders with oversized handles to accommodate heavy branding collateral.

**Solution:** After detailed testing, YES arrived with a turned edge solution. By using 120pt chip board and leather strap closures the case was sturdy enough to handle the weight of the collateral while looking sharp at the same time.



^



THE STATE OF THE S

Cars. Customers. Connected.

> literature packaging : totes

By Experian Automotive:



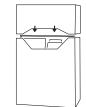
# #YTE4

size: 12.25 x 11.5 x 4.25 t description: urned edge edge tote w/ fabric strap and swivel handle (available in litho corrugate)

## ► #YCP3



**size:** 15 x 10 x 2 **description:** litho corrugate tote w/ swivel handle



► #YCP4

size: 9.25 x 12.25 x 3 description: litho corrugate tote w/ lid and tabs

► #YLB2

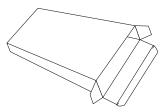


■ #YCP5

size: 6 x 6 x 5.5 description: litho corrugate gable box

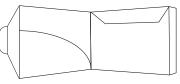
■ #YCP1

#### ► #YTB1

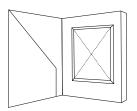


size: 9 x 12 x 1.5 description: double tuck box w/ optional tray





size: 12.25 x 9.5 x 2.5 description: literature box w/ pocket and wrap around tuck



size: 9.25 x 12 x 2 description: book cavity box w/ pocket



**size:** 12.25 x 10 x 1.5 **description:** litho corrugate slc w/ lid and pocket

#### ► #YENV1



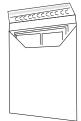
size: 12 x 10 x 1.5 description: accordian envelope w/ loop cord closure

#### ► #YENV2




size: 12 x 10
description: flat envelope
w/ dual tuck closure

#### ► #YENV3



size: 10 x 12 description: flat envelope w/ peel & stick closure

#### ENV3



size: 9 x 6 description: flat envelope w/ tuck closure





Case Study: Blue Poly Welcome Tote

**Challenge:** Client needed an expandable tote with a front cover flap. The piece needed to be sleek, durable, and environmentally friendly.

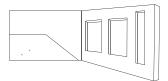
**Solution:** YES recommended a .020 gauge tinted Polypropylene tote made from recycled milk jugs. Decoration is a 4 color silk screen.



 $_{\wedge}^{\wedge}$ 



#### ■ #YPB1



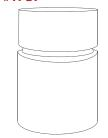
**size:** 12 x 9 x 1 description: cavity box w/ pocket and foam insert

#### ➤ #YPB5



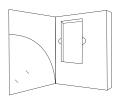
**size:** 7 x 5 x 1.5 description: cavity box w/ pocket and foam insert

#### #YPB7



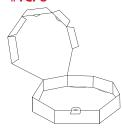
size: 7.12 x 10.6 description: cardboard tube w/ custom printed label and foam

#### ► #YPB2



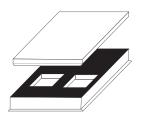
size: 12 x 9 x 1 description: cavity box w/ pocket and foam insert

#### ■ #YCP8



size: 9.5 x 9.5 x 2 description: litho corrugate octagon box

#### **■ #YTE1**



size: 9 x 12 x 1.5 description: tunred edge set-up box w/ flush mount lid and custom flocked foam insert

#### ► #YPB3



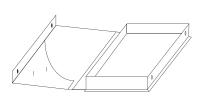
size: 9 x 15 x 1 description: house shaped cavity box w/ foam insert

#### ► #YCP9



description: litho corrugate SLC w/ custom tray and cord panel

#### ► #YTE2



case study

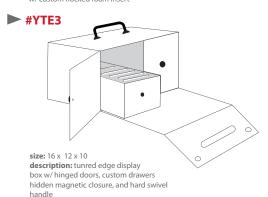
size: 9 x 12 x 1.5 description: tunred edge hinge box w/ pocket and hidden magnetic



**size:** 7 x 7 x 2 description: two-panel cavity box w/ foam insert and printed sleeve



**size:** 13 x 7.5 x 5 description: litho corrugate w/ custom flocked foam insert





#### Case Study: Kraft Cheese Cooler Box



**Challenge:** Client needed a creative solution to package a press kit, launching a new version of their long-standing Parmesan cheese can. The trick was to make the package insulated, so that it could ship perishable cans of cheese.

Solution: YES came up with the idea to litho wrap a two-piece tube and insulate it with an EPS foam insert. The foam was wire cut to keep the cylindrical shape, and was sturdy enough to hold ice packs. (keeping the cheese fresh for delivery) 4-page brochures were custom cut in circles to fit in the lid.





## ► #YPOP1



description: easel display w/ built-in capacity pocket



description: easel display w/ glued capacity pocket

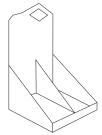


**size:** 9 x 12 description: easel display w/ literature slits



**size:** 8 x 16 description: heat bended sintra display w/ custom formed box sleeve

#### **▶** #YCP13



size: 10 x 14 description: litho corrugate display w/ custom header

#### #YCP14

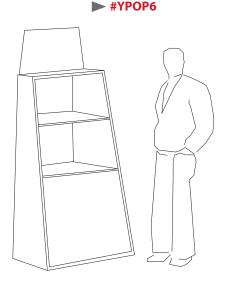


description: litho corrugate ballot box w/ pad and pen



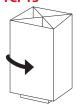
**size:** 3' x 6' description: vinly sign w/ retractable action and metal base

#### #YSIGN1



size: 4.5' x 7' description: floor display w/ custom header and shelving (available in almost any material)

#### ►#YCP15



size: 11 x 5.5 x 5.5 description: litho corrugate carousel display w/ plastic base

#### ■ #YPOP5



size: 3.5 x 4 description: schedule display w/ custom header





Case Study: Discover Counter Display

Challenge: Client needed a one-piece holiday display that requires no assembly by the end user.

**Solution:** YES recommended digitally printing a sintra board, then heat bending it into shape. Custom gift boxes and cards were printed and glued directly to the display, keeping the display in one piece.





www.yespackaging.com | sales@yespackaging.com | toll free: 877.937.7768

